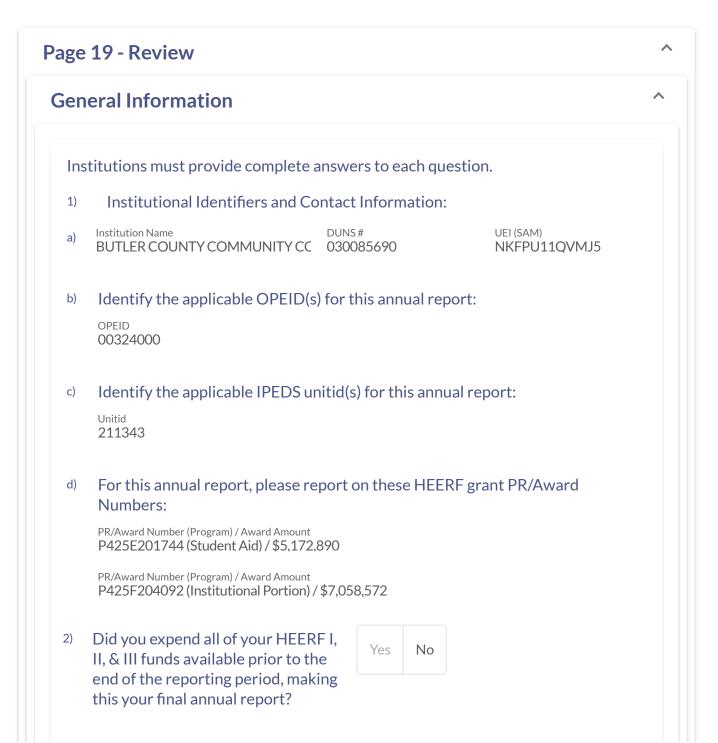
ESF / ESF Reporting / HEER - 030085690 - Year Three - Page 19 - Review

HEER In Progress

Recipient Reporting Data Collection -Year Three

Last Modified: jake.friel@bc3.edu - 5/16/2023, 11:39:58 AM



If your institution did not expend all available HEERF grant funds by the end of the reporting period, and will not have any HEERF expenditures to report after the current reporting period, please respond "YES" indicating that this will be your final annual report.

Websites

^

- 3) Reporting on institution websites:
 - a) HEERF quarterly reporting webpage URL:

Quarterly Reporting URL https://bc3.edu/services/cares-act.html

b) Student and Institutional Portion Reporting: Provide all active website URLs posted by your campus, or by the institution on behalf of your campus(es), as required by the public posting requirement from the May 13, 2021 notice in the Federal Register² for the student and institutional portion including any active URLs that provide archived information.³

Student and Institutional Portion URL https://bc3.edu/services/cares-act.html

(https://www2.ed.gov/about/offices/list/ope/heerfquarterlyreport2022.pdf)

How Aid Helped



- 4) How has HEERF helped your institution and your students?
 - a) HEERF enabled my institution to continue offering planned programs (i.e., programs of study listed in our course catalog) that were at risk of discontinuation due to pandemic-related factors

Strongly disagree	Disagree	Neutral	Agree	Strongly agree	N/A	Unable to Determine

b) HEERF enabled my institution to keep student net prices similar to prepandemic levels

²See https://www.federalregister.gov/d/2021-10196

³Include active landing/portal page(s) for quarterly reporting webpage(s). In addition, report any active quarterly reporting webpage(s) not referenced or linked from landing or portal pages including those that were published prior to quarterly reporting guidance

	Disagree	Neutral	Agree	Strongly agree	N/A	Unable to Determine
Net price refers to cos supplies, and living co scholarships)						uition, fees, books, ol-based grants, merit
c) HEERF enabled my institution to keep students enrolled by providing them with electronic devices and Internet access						oroviding
Strongly disagree	Disagree	Neutral	Agree	Strongly agree	N/A	Unable to Determine
	g out due t	o panden		students enrol ed factors by p		
Strongly disagree	Disagree	Neutral	Agree	Strongly agree	N/A	Unable to Determine
	s at full sal	ary levels	-	faculty, staff, e re at risk of un		
Strongly disagree	Disagree	Neutral	Agree	Strongly agree	N/A	Unable to Determine
	-		-	nase COVID tes lents and facul		alth screening,
	Disagree	Neutral	Agree	Strongly agree	N/A	Unable to Determine

Aid Determination

- How did your institution determine which students received emergency financial aid grants to students and how much each student would receive? Please indicate if any of the following strategies were used at least once during the reporting period
- a) Did you ask students to apply for funds?



b) Did you use any institutional administrative data (pre-existing data that did not come from a HEERF-specific application form) in determining the amount of funds awarded to students?



	Which of these student factors determination process?	did you	ı prioriti	ze in th	e grai
1)	Enrollment intensity (i.e., full-time/part-time status, number of credits the student is taking,	Yes	No		
	etc.)				
2)	Location (i.e., branch campus)	Yes	No		
3)	Pell Grant eligibility	Yes	No		
4)	FAFSA data elements	Yes	No		
5)	On-campus/distance education status	Yes	No		
6)	On-campus/off-campus living arrangements	Yes	No		
7)	Academic level	Yes	No		
8)	Other	Yes	No		
	If yes, please specify				
	Specify Tuition at a community College in residency. (In-County, Out of Couresidency played a impacted an average of the control of the county	ınty, Oi	it of State		

c) Did your institution use a specific methodology to calculate award amounts that is captured in a

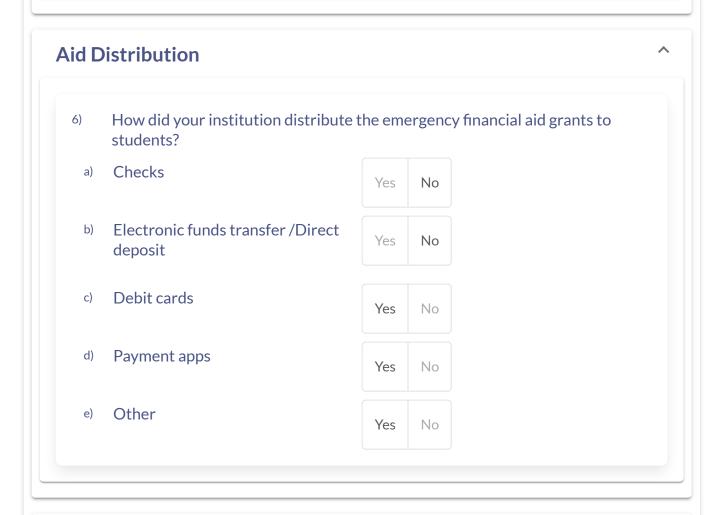


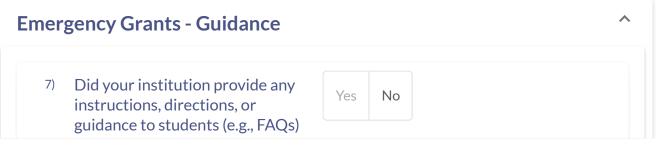
flowchart, set of equations, a formula, or other documentation?

Upload PDF/MS Word document instructions, directions, or guidance. Include screenshots of relevant websites

The grantee has uploaded 2 file(s) in response to this question.

File Name	Size	Last Modified
fall 2022 heerf grant email.pdf	303.4 KB	3/22/2023, 10:36:29 AM
heerf grant charts for 2022 annual report.pdf	89.6 KB	3/22/2023, 10:36:28 AM





about the emergency financial aid grants upon disbursement?

Upload PDF/MS Word document instructions, directions, or guidance. Include screenshots of relevant websites

The grantee has uploaded 1 file(s) in response to this question.

File Name	Size	Last Modified
fall 2022 heerf grant email.pdf	303.4 KB	3/22/2023, 10:39:37 AM

Emergency Grants - Counts, Student, and Institution Funds

- ^
- What percentage of students received emergency grants and how much did students receive in emergency grants by fund type and student type?

 Note: Institutions must provide complete answers to each question.
- a) Complete the following table:

When IPEDS definitions apply (categories labeled with "(IPEDS categories)" in the form), use the same category for each student that is used to report to IPEDS. For the second and third annual HEERF reports (reporting on calendar years 2021 and 2022 in early 2022 and early 2023 respectively), if a student is not reported to IPEDS, for example because they are not enrolled for credit in courses that could lead to an award, then report that student under "Students not categorized in IPEDS." In the fourth, and fifth annual HEERF reports "Students not categorized in IPEDS" will no longer be an option in the form and institutions will need to track all of their students (regardless of if they would be included in IPEDS enrollment counts) and categorize them using the IPEDS classification methodology

Emergency Financial Aid Grants Awarded to Students: Report only disbursements related to Emergency Financial Aid Grants including using those grants to satisfy outstanding accounts. Any disbursements unrelated to Emergency Financial Aid Grants should not be included in the reported expenditures

Number of Students

How many students were enrolled? (unduplicated count for the reporting period)

Number of Undergraduate 6 full-time 8 Pell grant recipients 9

621

 $Number of \ Undergraduate_6 \ full-time_8 \ Non-Pell \ grant \ recipients_{10}$

Number of U	Undergraduate ₆ part-time Pell grant recipients
529	
Number of U	Undergraduate ₆ part-time Non-Pell grant recipients
1,982	
Number of (Graduate full-time recipients
0	
Number of (Graduate part-time recipients
0	
Number of (Other ₇ recipients
0	
Total numbe	er of Students
3,983	
How man	HEERF Student Recipients – Emergency Grants to Students (unduplicated) by students received HEERF emergency financial aid grants?
	Undergraduate ₆ full-time ₈ Pell grant recipients ₉
612	ondergraduate and times rengrant recipients 9
Number of U	Undergraduate ₆ full-time ₈ Non-Pell grant recipients ₁₀
577	
Number of l	Undergraduate ₆ part-time Pell grant recipients
501	
Number of U	Undergraduate ₆ part-time Non-Pell grant recipients
414	

Number of Graduate full-time recipients
0
Number of Graduate part-time recipients
0
Number of Other ₇ recipients
0
Total number of Students
2,104
HEERF (a)(1) Student Aid Portion Amount Disbursed What was the amount disbursed directly to students as Emergency Financial Aid Grants?
Amount disbursed to Undergraduate 6 full-time 8 Pell grant recipients 9 \$742,605.00
Amount disbursed to Undergraduate 6 full-time 8 Non-Pell grant recipients 10 \$449,270.00
Amount disbursed to Undergraduate ₆ part-time Pell grant recipients
\$ 324,382.00
Amount disbursed to 6 part-time Non-Pell grant recipients
\$ 216,325.00
Amount disbursed to Graduate full-time recipients
\$ 0.00
Amount disbursed to Graduate part-time recipients

\$0	0.00
Ar	mount disbursed to Other ₇ recipients
\$0	0.00
То	tal amount disbursed to Students
\$1	,732,582.00
	HEERF (a)(1) Student Aid Portion Amount Disbursed What was the amount of Emergency Financial Aid Grants applied to satisfy student's outstanding account balance upon receiving affirmative written consent from students to do so? If funds were not used for this purpose, report \$0. Include only amounts that benefited students who directly received Emergency Financial Aid Grants.
Ar	mount disbursed to Undergraduate ₆ full-time ₈ Pell grant recipients ₉
\$3	372,525.00
	mount disbursed to Undergraduate ₆ full-time ₈ Non-Pell grant recipients ₁₀
Ar	mount disbursed to Undergraduate ₆ part-time Pell grant recipients
\$2	234,595.00
	mount disbursed to Undergraduate ₆ part-time Non-Pell grant recipients
Ar	mount disbursed to Graduate full-time recipients
\$0	0.00
Ar	mount disbursed to Graduate part-time recipients
\$0	0.00
Ar	mount disbursed to Other ₇ recipients

\$0.00 Total amount disbursed to Students \$940,720.00 HEERF (a)(1) Institutional Portion Amount Disbursed What was the amount disbursed directly to students as Emergency Financial Aid Grants? Amount disbursed to Undergraduate full-time Pell grant recipients \$0.00 Amount disbursed to Undergraduate full-time Non-Pell grant recipients 10 \$0.00 Amount disbursed to Undergraduate 6 part-time Pell grant recipients \$0.00 Amount disbursed to Undergraduate 6 part-time Non-Pell grant recipients \$0.00 Amount disbursed to Graduate full-time recipients \$0.00 Amount disbursed to Graduate part-time recipients \$0.00 Amount disbursed to Other₇ recipients \$0.00 Total amount disbursed to Students \$0.00

HEERF (a)(1) Institutional Portion Amount Disbursed

What was the amount of Emergency Financial Aid Grants applied to satisfy student's outstanding account balances upon receiving affirmative written consent from students to do so? If funds were not used for this purpose, report \$0. Include only amounts that benefited students who directly received Emergency Financial Aid Grants.

If funds were used to discharge account balances as lost revenue using institutional funds without affirmative written consent, do not report here, report in 9b as unpaid student accounts receivable or other student account debts.

Amount disbursed to Undergraduate₆ full-time₈ Pell grant recipients₉ \$0.00

Amount disbursed to $Undergraduate_6$ full-time₈ Non-Pell grant recipients₁₀ \$0.00

Amount disbursed to Undergraduate₆ part-time Pell grant recipients \$0.00

Amount disbursed to Undergraduate₆ part-time Non-Pell grant recipients \$0.00

Amount disbursed to Graduate full-time recipients

\$0.00

Amount disbursed to Graduate part-time recipients

\$0.00

Amount disbursed to Other₇ recipients

\$0.00

Total amount disbursed to Students

\$0.00

⁶For students in both undergraduate and graduate categories, classify as a graduate student.

⁷Students that are not considered undergraduate or graduate students, for example, non-credit students.

 8 For students who had multiple enrollment intensities, classify as full-time.

⁹Designate the student as a Pell grant recipient if the student was a Pell grant recipient at any time within the applicable reporting period.

¹⁰Includes non-FAFSA filers.

Emergency Grants - (a)(2), (a)(3), and (a)(4) Funds

^

Your institution did not receive an award from these programs.

Emergency Grants - Min/Max, Calculated Totals, and Averages

^

- What percentage of students received emergency grants and how much did students receive in emergency grants by fund type and student type?

 Note: Institutions must provide complete answers to each question.
- a) Complete the following table:

When IPEDS definitions apply (categories labeled with "(IPEDS categories)" in the form), use the same category for each student that is used to report to IPEDS. For the second and third annual HEERF reports (reporting on calendar years 2021 and 2022 in early 2022 and early 2023 respectively), if a student is not reported to IPEDS, for example because they are not enrolled for credit in courses that could lead to an award, then report that student under "Students not categorized in IPEDS." In the third, fourth, and fifth annual HEERF reports "Students not categorized in IPEDS" will no longer be an option in the form and institutions will need to track all of their students (regardless of if they would be included in IPEDS enrollment counts) and categorize them using the IPEDS classification methodology

Emergency Financial Aid Grants Awarded to Students: Report only disbursements related to Emergency Financial Aid Grants including using those grants to satisfy outstanding accounts. Any disbursements unrelated to Emergency Financial Aid Grants should not be included in the reported expenditures

Minimum and maximum award

Minimum (non-zero amount) combined (combined across HEERF funds) amount awarded to any one student who received any HEERF funds.

Amount disbursed to Undergraduate full-time Pell grant recipients

\$72.00

Amount disbursed to Undergraduate₆ full-time₈ Non-Pell grant recipients₁₀

\$40.00	
Amount disbu	rsed to Undergraduate ₆ part-time Pell grant recipients
Amount disbu	rsed to Undergraduate ₆ part-time Non-Pell grant recipients
Amount disbu	rsed to Graduate full-time recipients
Amount disbu	rsed to Graduate part-time recipients
Amount disbu	rsed to Other ₇ recipients
Overall Minim \$40.00	num
Maximum c student who	d maximum award combined (combined across HEERF funds) amount awarded to any one o received any HEERF funds. ursed to Undergraduate ₆ full-time ₈ Pell grant recipients ₉
Amount disbu \$ 10,915.00	rsed to Undergraduate ₆ full-time ₈ Non-Pell grant recipients ₁₀
Amount disbu	rsed to Undergraduate ₆ part-time Pell grant recipients
Amount disbu	rsed to Undergraduate ₆ part-time Non-Pell grant recipients

Αı	mount disbursed to Graduate full-time recipients
\$(0.00
Aı	mount disbursed to Graduate part-time recipients
\$(0.00
Aı	mount disbursed to Other ₇ recipients
\$(0.00
0	verall Maximum
\$1	10,915.00
	HEERF Amount of Grants Disbursed What was the amount of grants disbursed to students through all HEERF funds?
	mount disbursed to Undergraduate ₆ full-time ₈ Pell grant recipients ₉
	mount disbursed to Undergraduate ₆ full-time ₈ Non-Pell grant recipients ₁₀ 571,460.00
	mount disbursed to Undergraduate ₆ part-time Pell grant recipients
Aı	mount disbursed to Undergraduate ₆ part-time Non-Pell grant recipients
\$3	327,735.00
Aı	mount disbursed to Graduate full-time recipients
\$0	0.00

Amou	unt disbursed to Other ₇ recipients
\$0.00	
Total	amount disbursed to Students
\$2,673	3,302.00
Am	erage HEERF Amount Awarded nong students who received HEERF emergency financial aid grants, what was e average award amount per student?
Amou \$1,822	unt disbursed to Undergraduate ₆ full-time ₈ Pell grant recipients ₉ 2.11
Amoı \$1,163	unt disbursed to Undergraduate ₆ full-time ₈ Non-Pell grant recipients ₁₀
Amou \$1,11	unt disbursed to Undergraduate ₆ part-time Pell grant recipients 5.72
Amoι \$791.α	unt disbursed to Undergraduate ₆ part-time Non-Pell grant recipients
Amoı	unt disbursed to Graduate full-time recipients
Amoı	unt disbursed to Graduate part-time recipients
Amoı	unt disbursed to Other ₇ recipients

⁶For students in both undergraduate and graduate categories, classify as a graduate student.

⁷Students that are not considered undergraduate or graduate students, for example, non-credit students.

⁸For students who had multiple enrollment intensities, classify as full-time.

⁹Designate the student as a Pell grant recipient if the student was a Pell grant recipient at any time within the applicable reporting period.

¹⁰Includes non-FAFSA filers.

Emergency Grants - Title IV

- What percentage of students received emergency grants and how much did students receive in emergency grants by fund type and student type?

 Note: Institutions must provide complete answers to each question.
 - b) Among the students enrolled in your institution, how many were NOT Title IV eligible throughout their enrollment during the reporting period?

 Enrolled Students Not Eligible 2,014

Based on the Department's Final Regulations issued on May 14, 2021 (86 FR 26608, available at https://www.federalregister.gov/d/2021-10190), students are not required to be eligible for Title IV student financial aid in order to receive HEERF emergency financial aid grants. Title IV eligibility for this question is based on the number of students for whom the institution has received an Institutional Student Information Record (ISIR) plus the number of students who completed any alternative form developed by the institution. In reporting these data, students should be classified as Title IV eligible if they were determined to be Title IV eligible at any point during the reporting period.

- The percentage of students enrolled in your institution who were NOT Title IV eligible throughout their enrollment during the reporting period is Percentage of Enrolled Students Not Eligible 50.56%
- c) Among students who received emergency financial aid grants, how many were NOT Title IV eligible throughout their enrollment during the reporting period?

 Students Not Eligible Who Received Grants
 533
 - i) The percentage of students who received emergency financial aid grants who were not Title IV eligible throughout their enrollment during the reporting period is

Emergency Grants - Race/Ethnicity

- What percentage of students received emergency grants and how much did students receive in emergency grants by fund type and student type?

 Note: Institutions must provide complete answers to each question.
- d) What number of students were enrolled, what number received emergency grants, and how much grant aid did the students receive by IPEDS race/ethnicity categories?

American Indian or Alaska Native

Enrolled student count (unduplicated)

4

Number of students who received at least one Emergency Financial Aid Grant (unduplicated)

2

What was the total amount of Emergency Financial Aid Grants disbursed to students through all HEERF funds?

\$ 960.00

Average HEERF Amount Awarded

\$480.00

Asian

Enrolled student count (unduplicated)

60

Number of students who received at least one Emergency Financial Aid Grant (unduplicated)

What was the total amount of Emergency Financial Aid Grants disbursed to students through all HEERF funds?

\$35,120.00

Average HEERF Amount Awarded

\$1,350.77

Black or African American

Enrolled student count (unduplicated)

109

Number of students who received at least one Emergency Financial Aid Grant (unduplicated)

59

What was the total amount of Emergency Financial Aid Grants disbursed to students through all HEERF funds?

\$65,200.00

Average HEERF Amount Awarded

\$1,105.08

Hispanic/Latino

Enrolled student count (unduplicated)

113

Number of students who received at least one Emergency Financial Aid Grant (unduplicated)

What was the total amount of Emergency Financial Aid Grants disbursed to students through all HEERF funds?
\$80,380.00
Average HEERF Amount Awarded
\$1,236.62
Native Hawaiian or Other Pacific Islander
Enrolled student count (unduplicated)
3
Number of students who received at least one Emergency Financial Aid Grant (unduplicated)
1
What was the total amount of Emergency Financial Aid Grants disbursed to students through all HEERF funds?
\$ 1,485.00
Average HEERF Amount Awarded
\$1,485.00
White
Enrolled student count (unduplicated)
3,496
Number of students who received at least one Emergency Financial Aid Grant (unduplicated)
1,831

What was the total amount of Emergency Financial Aid Grants disbursed to students through all HEERF funds?
\$ 2,359,112.00
Average HEERF Amount Awarded
\$1,288.43
Two or more races
Enrolled student count (unduplicated)
105
Number of students who received at least one Emergency Financial Aid Grant (unduplicated)
71
What was the total amount of Emergency Financial Aid Grants disbursed to students through all HEERF funds?
\$ 76,220.00
Average HEERF Amount Awarded
\$1,073.52
Race/ethnicity unknown
Enrolled student count (unduplicated)
80
Number of students who received at least one Emergency Financial Aid Grant (unduplicated)
43

What was the total amount of Emergency Financial Aid Grants disbursed to students through all HEERF funds?
\$49,160.00
Average HEERF Amount Awarded
\$1,143.26
Nonresident alien
Enrolled student count (unduplicated)
13
Number of students who received at least one Emergency Financial Aid Grant (unduplicated)
6
What was the total amount of Emergency Financial Aid Grants disbursed to students through all HEERF funds?
\$ 5,665.00
Average HEERF Amount Awarded
\$944.17
Students not categorized in IPEDS
Enrolled student count (unduplicated)
0
Number of students who received at least one Emergency Financial Aid Grant (unduplicated)
0

What was the total amount of Emergency Financial Aid Grants disbursed to students through all HEERF funds? \$0.00 Average HEERF Amount Awarded **Emergency Grants - Gender and Age** 8) What percentage of students received emergency grants and how much did students receive in emergency grants by fund type and student type? **Note:** Institutions must provide complete answers to each question. What number of students were enrolled, what number received emergency grants, and how much grant aid did the students receive by IPEDS gender categories? Men Enrolled student count (unduplicated) 1,508 Number of students who received at least one Emergency Financial Aid Grant (unduplicated) 688 What was the total amount of grants disbursed to students through all HEERF funds? \$ 1,813,097.00 Average HEERF Amount Awarded

\$2,635.32

Women
Enrolled student count (unduplicated)
2,448
Number of students who received at least one Emergency Financial Aid Grant (unduplicated)
1,405
What was the total amount of grants disbursed to students through all HEERF funds?
\$845,735.00
Average HEERF Amount Awarded
\$601.95
Students not categorized in IPEDS
Students not categorized in IPEDS Enrolled student count (unduplicated)
Enrolled student count (unduplicated)
Enrolled student count (unduplicated) 27 Number of students who received at least one Emergency Financial Aid Grant
Enrolled student count (unduplicated) 27 Number of students who received at least one Emergency Financial Aid Grant (unduplicated)
Enrolled student count (unduplicated) 27 Number of students who received at least one Emergency Financial Aid Grant (unduplicated) 11 What was the total amount of grants disbursed to students through all HEERF
Enrolled student count (unduplicated) 27 Number of students who received at least one Emergency Financial Aid Grant (unduplicated) 11 What was the total amount of grants disbursed to students through all HEERF funds?
Enrolled student count (unduplicated) 27 Number of students who received at least one Emergency Financial Aid Grant (unduplicated) 11 What was the total amount of grants disbursed to students through all HEERF funds? \$14,470.00

What number of students were enrolled, what number received emergency grants and how much grant aid did the students receive by IPEDS age categories?

Institutions should follow IPEDS Fall enrollment guidelines (https://nces.ed.gov/ipeds/use-the-data/survey-components/8/fall-enrollment) for when to capture a student's age. For example, institutions operating on a traditional academic year calendar (semester, trimester, quarter, or 4-1-4) report Fall enrollment as of the institution's official fall reporting date or October 15. Institutions operating on a calendar that differs by program or that enrolls students on a continuous basis (referred to as program reporters) report Fall enrollment as students enrolled any time during the period August 1 and October 31.

Ages 25 and older

Enrolled student count (unduplicated)

912

Number of students who received at least one Emergency Financial Aid Grant (unduplicated)

664

What was the total amount of grants disbursed to students through all HEERF funds?

\$ 901.127.00

Average HEERF Amount Awarded

\$1,357.12

Ages 24 and younger

Enrolled student count (unduplicated)

3,066

Number of students who received at least one Emergency Financial Aid Grant (unduplicated)

1,439

What was the total amount of grants disbursed to students through all HEERF funds?

\$1,772,005.00 Average HEERF Amount Awarded \$1,231.41 Age not available in administrative records (e.g., IPEDS, FAFSA, etc.) Enrolled student count (unduplicated) 5 Number of students who received at least one Emergency Financial Aid Grant (unduplicated) 1 What was the total amount of grants disbursed to students through all HEERF funds? \$170.00 Average HEERF Amount Awarded

Institutional Expenditures

\$170.00

- 9) Institutional expenditures
 - a) Provide the total amount of HEERF funds expended during the reporting period on each of the following categories:

Providing additional Emergency Financial Aid Grants to students.

Amount in (a)(1) institutional d... \$0.00

Amount in (a)(2) dollars, if appli... \$0.00

Amount in (a)(3) dollars, if appli... \$0.00

Explanatory Notes		//-
	ncial Aid Grants to cover osts such as debt forgive	
Amount in (a)(1) institutional d \$0.00	Amount in (a)(2) dollars, if appli \$0.00	Amount in (a)(3) dollars, if appli \$0.00
Explanatory Notes		//-
Indirect cost recovery/ the grants.	facilities and administra	tive costs charged on
Amount in (a)(1) institutional d \$ 0.00	Amount in (a)(2) dollars, if appli \$	Amount in (a)(3) dollars, if appli \$
Explanatory Notes		11-
	oviding additional technors or tablets, or covering	
Amount in (a)(1) institutional d $$0.00$	Amount in (a)(2) dollars, if appli	Amount in (a)(3) dollars, if appli
Explanatory Notes		//
	ng the costs of high-speed to an online environmer	
Amount in (a)(1) institutional d \$ 0.00	Amount in (a)(2) dollars, if appli	Amount in (a)(3) dollars, if appli

Explanatory Notes

Subsidizing off-campus housing costs due to dormitory closures or decisions to limit housing to one student per room; subsidizing housing costs to reduce housing density; paying for hotels or other off-campus housing for students who need to be isolated; paying travel expenses for students who need to leave campus early due to coronavirus infections or campus interruptions.

Amount in (a)(1) institutional d \$ 0.00	Amount in (a)(2) dollars, if appli \$	Amount in (a)(3) dollars, if appli \$
Explanatory Notes		-/1-

Subsidizing food service to reduce density in eating facilities, to provide pre-packaged meals, or to add hours to food service operations to accommodate social distancing.

Amount in (a)(1) institutional d... Amount in (a)(2) dollars, if appli... Amount in (a)(3) dollars, if appli... \$ 0.00

Costs related to operating additional class sections to enable social distancing, such as those for hiring more instructors and increasing campus hours of operations.

Amount in (a)(1) institutional d \$ 0.00	Amount in (a)(2) dollars, if appli	Amount in (a)(3) dollars, if appli	
Explanatory Notes			

Construction, Renovation, and Real Property Projects.

The Consolidated Appropriations Act, 2022 (P.L. 117-103), signed into law by President Biden on March 15, 2022, expanded the allowable uses of funds for IHEs that received funds under the HEERF (a)(2) programs (ALN 84.425J; T84.425K; 84.425L; 84.425M). Specifically, IHEs that received HEERF (a)(2) grant funds now may expend them on the acquisition of real property, renovations, or construction related to preventing, preparing for, and responding to the coronavirus. Before commencing any renovations, construction, or real property projects supported by HEERF (a) (2) grant funds, grantees must receive approval for the project from the Department. Include in explanatory notes, title(s) of construction, renovation, and real property projects.

Amount in	(a)(2)	dollars,	if	applical	ble
\$					

Purchasing, leasing, or renting additional instructional equipment and supplies (such as laboratory equipment or computers) to reduce the number of students sharing equipment or supplies during a single class period and to provide time for disinfection between uses.

Amount in (a)(1) institutional d... Amount in (a)(2) dollars, if appli... Amount in (a)(3) dollars, if appli... \$ 6,457.36 \$

Explanatory Notes

Purchasing faculty and staff training in online instruction; or paying additional funds to staff who are providing training in addition to their regular job responsibilities.

 $\begin{array}{lll} \mbox{Amount in (a)(1) institutional d...} & \mbox{Amount in (a)(2) dollars, if appli...} & \mbox{Amount in (a)(3) dollars, if appli...} \\ \$\ 17,482.70 & \$ & \$ & \end{array}$

Explanatory Notes

Purchasing, leasing, or renting additional equipment or software to enable distance learning, or upgrading campus wi-fi access or extending open networks to parking lots or public spaces, etc.

Amount in (a)(1) institutional d... Amount in (a)(2) dollars, if appli... Amount in (a)(3) dollars, if appli... \$ 18,059.12 \$

Explanatory Notes

Implementing evidence-based practices to monitor and suppress coronavirus in accordance with public health guidelines.

Include campus safety and operations activities here. To the extent that campus safety and operations were not evidence-based, describe those activities in the explanatory notes field.

Amount in (a)(1) institutional d... \$15,118.36

Amount in (a)(2) dollars, if appli...

Amount in (a)(3) dollars, if appli...

Explana	torv	Notes
---------	------	-------

Conducting direct outreach to financial aid applicants about the opportunity to receive a financial aid adjustment due to the recent unemployment of a family member or independent student, or other circumstances, described in section 479A of the Higher Education Act of 1965.

Amount in (a)(1) institutional d... Amount in (a)(2) dollars, if appli... Amount in (a)(3) dollars, if appli... \$ 0.00 \$

Explanatory Notes

Replacing lost revenue from all sources.

Please see the Department's HEERF Lost Revenue FAQs (March 19, 2021) for more information regarding what may be appropriately included in an estimate of lost revenue.

 $\begin{array}{lll} \mbox{Amount in (a)(1) institutional d...} & \mbox{Amount in (a)(2) dollars, if appli...} & \mbox{Amount in (a)(3) dollars, if appli...} \\ \$ \mbox{1,291,459.84} & \$ & \$ \end{array}$

Explanatory Notes

Loss revenue from decline in enrollment.

Other Uses of (a)(1) Institutional Portion funds.

Amount in (a)(1) institutional d... \$42,182.28

Explanatory Notes

Purchase of cleaning items, paid postage for mailing at home lab kits, purchase of bus tokens for transportation of students.

Other uses of (a)(2) or (a)(3) funds, if applicable.

Amount in (a)(2) dollars, if appli... Amount in (a)(3) dollars, if appli... \$

Explanatory Notes

Annual Institutional Expenditures for each Program

Amount in (a)(1) institutional d... \$1,390,759.66

Amount in (a)(2) dollars, if appli... \$0.00

Amount in (a)(3) dollars, if appli...

\$0.00

Total of Institutional Annual Expenditures

Amount in all institutional dollars \$1,390,759.66

Lost Revenue

^

b) Estimate how much of the lost revenue reported above came from revenue lost from each of the following sources:

These categories are the categories described in Question 3 of the HEERF Lost Revenue FAQs (March 19, 2021, available at https://www2.ed.gov/about/offices/list/ope/heerflostrevenuefaqs.pdf).

Academic Resources

Estimated Amount \$ 0.00

Unpaid student accounts receivable or other student account debts (including tuition, fees, and institutional

Estimated Amount \$ 0.00

charges)

Room and board

Estimated Amount \$ 0.00

Enrollment declines, including reduced

tuition, fees, and institutional

charges

Estimated Amount \$ 1,291,459.84

Supported research

Estimated Amount \$ 0.00

Summer terms and camps

Estimated Amount \$ 0.00

Auxiliary services sources

Estimated Amount \$ 0.00

Cancelled ancillary events

Estimated Amount \$ 0.00

Disruption of food service

Estimated Amount \$ 0.00

Dormitory services

Childcare services

Use of facilities or venues, including

Bookstore revenue

Estimated Amount Estimated Amount Estimated Amount external events \$0.00 \$0.00 \$0.00 such as weddings, receptions, or conferences (other than facilities associated with sectarian instruction or religious worship) **Estimated Amount** \$0.00 Parking revenue **Royalties** Other operating Lease revenue revenue **Estimated Amount Estimated Amount Estimated Amount** \$0.00 \$0.00 \$0.00 **Estimated Amount** \$0.00 Total (a)(1) lost Total (a)(2) lost Total (a)(3) lost **TOTAL LOST** revenue funds revenue funds revenue funds **REVENUE HEERF** \$ \$ \$1,291,459.84 \$1,291,459.84 Estimated amounts need to sum to amounts reported in 9a Briefly describe the "other operating revenue" reported above: **Brief description**

Enrollment - Academic

Provide the unduplicated count of students who were enrolled at least once as a degree/certificate seeking student within the reporting period and their enrollment status at the end reporting period. The three statuses (completed,

Enrollment status for all degree/certificate-seeking stude... ^

a) Complete the following table for the applicable reporting period

Academic level

UNDERGRADUATE STUDENTS

For students in both undergraduate and graduate categories, classify as a graduate student

Number of degree/certificate seeking students

Degree/Cert Seeking Students 2,820

Number of degree/cert. seeking students who completed a program at your institution

Students Completed 275

Number of degree/cert. seeking students who did not complete but were still enrolled at your institution

Students Did Not Complete 1,926

Number of degree/cert. seeking students who did not complete and withdrew from your institution

Students Withdrew 619

Academic level

GRADUATE STUDENTS

For students in both undergraduate and graduate categories, classify as a graduate student

Number of degree/certificate seeking students

Degree/Cert Seeking Students

Number of degree/cert. seeking students who completed a program at your institution

Students Completed

0

Number of degree/cert. seeking students who did not complete but were still enrolled at your institution

Students Did Not Complete

Number of degree/cert. seeking students who did not complete and withdrew from your institution

Students Withdrew 0

Pell grant status (undergraduates only)

PELL GRANT RECIPIENTS

Designate the student as a Pell grant recipient if the student was a Pell grant recipient at any time within the applicable reporting period

Number of degree/certificate seeking students

Degree/Cert Seeking Students 1,143

Number of degree/cert. seeking students who completed a program at your institution

Students Completed 103

Number of degree/cert. seeking students who did not complete but were still enrolled at your institution

Students Did Not Complete 786

Number of degree/cert. seeking students who did not complete and withdrew from your institution

Students Withdrew 254

Pell grant status (undergraduates only)

NON-PELL GRANT RECIPIENTS

Designate the student as a Pell grant recipient if the student was a Pell grant recipient at any time within the applicable reporting period

Number of degree/certificate seeking students

Degree/Cert Seeking Students

1,677

Number of degree/cert. seeking students who completed a program at your institution

Students Completed 172

Number of degree/cert. seeking students who did not complete but were still enrolled at your institution

Students Did Not Complete 1,140

Number of degree/cert. seeking students who did not complete and withdrew from your institution

Students Withdrew 365

Enrollment intensity

PART-TIME

For students who had multiple enrollment intensities, classify as full-time

Number of degree/certificate seeking students

Degree/Cert Seeking Students 1,360

Number of degree/certificate seeking students who completed a program at your institution

Students Completed 83

Number of degree/certificate seeking students who did not complete but were still enrolled at your institution (i.e., last enrollment record at the end of the reporting period is not a withdraw record)

Students Did Not Complete 852

Number of degree/certificate seeking students who did not complete and withdrew from your institution (i.e., no completion record and the last enrollment record at the end of the reporting period is a withdraw record)

Students Withdrew 425

Enrollment intensity

FULL-TIME

For students who had multiple enrollment intensities, classify as full-time

Number of degree/certificate seeking students

Degree/Cert Seeking Students 1.460

Number of degree/certificate seeking students who completed a program at your institution

Students Completed 192

Number of degree/certificate seeking students who did not complete but were still enrolled at your institution (i.e., last enrollment record at the end of the reporting period is not a withdraw record)

Students Did Not Complete 1.074

Number of degree/certificate seeking students who did not complete and withdrew from your institution (i.e., no completion record and the last enrollment record at the end of the reporting period is a withdraw record)

Students Withdrew 194

Enrollment - Race

10) Provide the unduplicated count of students who were enrolled at least once as a degree/certificate seeking student within the reporting period and their enrollment status at the end reporting period. The three statuses (completed, withdrawn, and still enrolled) need to add up to the total number of students enrolled.

Current reporting year

Complete the following table for the applicable reporting period a) Race/ethnicity (IPEDS categories) AMERICAN INDIAN OR ALASKA NATIVE Degree/Cert Seeking Students Students Completed Students Did Not Complete Students Withdrew Race/ethnicity (IPEDS categories) **ASIAN** Degree/Cert Seeking Students Students Completed Students Did Not Complete 25 Students Withdrew

Race/ethnicity (IPEDS categories)

BLACK OR AFRICAN AMERICAN

 $\begin{array}{c} \mathsf{Degree/Cert} \, \mathsf{Seeking} \, \mathsf{Students} \\ \mathbf{76} \end{array}$

Students Completed 4

Students Did Not Complete

51

Race/ethnicity (IPEDS categories) HISPANIC/LATINO

Degree/Cert Seeking Students 83

Students Completed

۶

Students Did Not Complete

51

Students Withdrew

24

Race/ethnicity (IPEDS categories)

NATIVE HAWAIIAN OR OTHER PACIFIC ISLANDER

Degree/Cert Seeking Students

1

Students Completed

0

Students Did Not Complete

0

Students Withdrew

1

Race/ethnicity (IPEDS categories)

WHITE

 $\begin{array}{l} {\sf Degree/Cert\ Seeking\ Students}\\ {\sf 2,461} \end{array}$

Students Completed

253

Students Did Not Complete

1,681

Race/ethnicity (IPEDS categories) TWO OR MORE RACES

Degree/Cert Seeking Students 87

Students Completed

2

Students Did Not Complete

63

Students Withdrew

22

Race/ethnicity (IPEDS categories)

RACE/ETHNICITY UNKNOWN

 ${\color{red}\mathsf{Degree}}/{\color{blue}\mathsf{Cert}}\,{\color{blue}\mathsf{Seeking}}\,{\color{blue}\mathsf{Students}}\\ {\color{blue}\mathsf{63}}$

Students Completed

5

Students Did Not Complete

42

Students Withdrew

16

Race/ethnicity (IPEDS categories)

NONRESIDENT ALIEN

Degree/Cert Seeking Students

12

Students Completed

1

Students Did Not Complete

10

Enrollment - Gender/Age

10) Provide the unduplicated count of students who were enrolled at least once as a degree/certificate seeking student within the reporting period and their enrollment status at the end reporting period. The three statuses (completed, withdrawn, and still enrolled) need to add up to the total number of students enrolled.

Current reporting year

a) Complete the following table for the applicable reporting period

Gender (IPEDS categories)

WOMEN

Number of degree/certificate seeking students

Degree/Cert Seeking Students 1.784

Number of degree/certificate seeking students who completed a program at your institution

Students Completed 202

Number of degree/certificate seeking students who did not complete but were still enrolled at your institution (i.e., last enrollment record at the end of the reporting period is not a withdraw record)

Students Did Not Complete 1,217

Number of degree/certificate seeking students who did not complete and withdrew from your institution (i.e., no completion record and the last enrollment record at the end of the reporting period is a withdraw record) Gender (IPEDS categories)

MEN

Number of degree/certificate seeking students

Degree/Cert Seeking Students 1,036

Number of degree/certificate seeking students who completed a program at your institution

Students Completed 73

Number of degree/certificate seeking students who did not complete but were still enrolled at your institution (i.e., last enrollment record at the end of the reporting period is not a withdraw record)

Students Did Not Complete 709

Number of degree/certificate seeking students who did not complete and withdrew from your institution (i.e., no completion record and the last enrollment record at the end of the reporting period is a withdraw record)

Students Withdrew 254

Age (IPEDS categories)

AGES 25 AND OLDER

Number of degree/certificate seeking students

Degree/Cert Seeking Students 870

Number of degree/certificate seeking students who completed a program at your institution

Students Completed **99**

Number of degree/certificate seeking students who did not complete but were still enrolled at your institution (i.e., last enrollment record at the end of the reporting period is not a withdraw record) Number of degree/certificate seeking students who did not complete and withdrew from your institution (i.e., no completion record and the last enrollment record at the end of the reporting period is a withdraw record)

Students Withdrew 215

Age (IPEDS categories)
AGES 24 AND YOUNGER

Number of degree/certificate seeking students

Degree/Cert Seeking Students 1,949

Number of degree/certificate seeking students who completed a program at your institution

Students Completed 176

Number of degree/certificate seeking students who did not complete but were still enrolled at your institution (i.e., last enrollment record at the end of the reporting period is not a withdraw record)

Students Did Not Complete 1,369

Number of degree/certificate seeking students who did not complete and withdrew from your institution (i.e., no completion record and the last enrollment record at the end of the reporting period is a withdraw record)

Students Withdrew 404

Age (IPEDS categories)

AGE NOT AVAILABLE IN ADMINISTRATIVE RECORDS (E.G., IPEDS, FAFSA, ETC.)

Number of degree/certificate seeking students

Degree/Cert Seeking Students

1

Number of degree/certificate seeking students who completed a program at your institution

Students Completed

Number of degree/certificate seeking students who did not complete but were still enrolled at your institution (i.e., last enrollment record at the end of the reporting period is not a withdraw record)

Students Did Not Complete

Number of degree/certificate seeking students who did not complete and withdrew from your institution (i.e., no completion record and the last enrollment record at the end of the reporting period is a withdraw record)

Students Withdrew

FTE Positions

Provide the number of full-time equivalent (FTE) positions as of the listed reporting dates by IPEDS categories. (The number of FTE positions includes all staff regardless of whether the position is funded by Federal, State, local, or other funds—including instructional and non-instructional staff and contractors—and equals the sum of the number of full-time positions plus the full-time equivalent of the number of part-time positions).

Instructional Staff

An occupational category that is comprised of staff who are either: 1) Primarily Instruction or 2) Instruction combined with research and/or public service. The intent of the Instructional Staff category is to include all individuals whose primary occupation includes instruction at the institution.

Full-time equivalent (FTE) positions as of November 1, 2022

153

Non-Instructional Staff

Accreditor Approval 12) Did your institution receive approval from your primary accreditor to offer distance education after the start of the national emergency? Did your institution receive Yes No temporary approval from your primary accreditor to offer distance education? Did your institution receive Yes No permanent approval from your primary accreditor to offer distance education? Provide the name of your institution's primary accreditor that provided temporary and/or permanent approval Middle States Accreditation Are you accredited by an agency that Yes No does not have distance education within its scope of recognition and therefore relied on COVID-19 flexibilities to offer distance education?